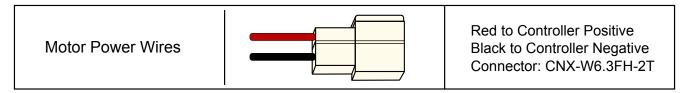
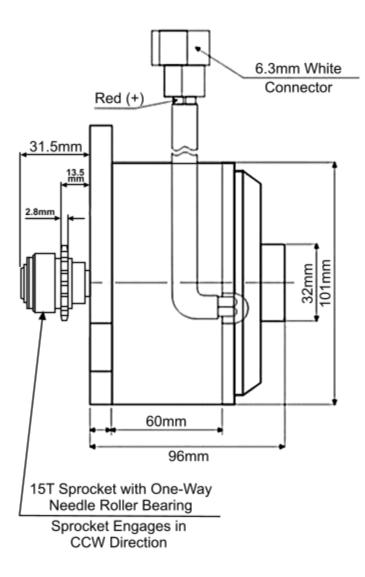
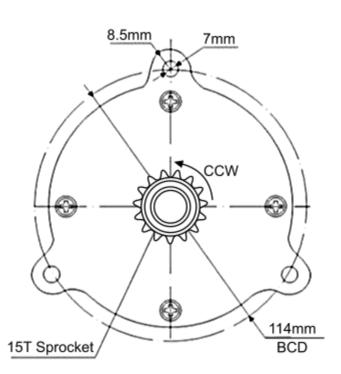
MOT-SD156FW 24 Volt 500 Watt Brush DC Motor

Operating Voltage: 24 Volts DC Rated Power: 500 Watts Continuous Duty RPM: 2600 Power Wires: 2 (Red, Black) Power Wire Terminals: Male 6.3mm White Connector Terminals







This motor can only be used with its shaft spinning counterclockwise. If wired to spin clockwise the sprocket will not engage.